S T A R C

# **UNDISRUPT RENOVATION**

**PRODUCT CATALOG** 

Last update
APRIL 2024

STARCsystems.com 844-596-1784



# Contents

Undisrupt Renovation	3
Products in Use	6
RealWall	18
LiteBarrier	23
Accessories	28
FireblockWall	33
StackBarrier	41
SKU Listings	45



# Undisrupt Renovation.

It all adds up. STARC's reusable temporary containment raises the standard for the category. Keep occupied environments active, operational longer. Hide unsightly construction messes and noise for an "undisrupted experience." Raise fire and life safety standards, and dangerous dust particles for "undisrupted protection." Start projects fast and for less for "undisrupted budgets and timelines." Reuse materials hundreds of times for an "undisrupted planet."

# Award-winning reusable containment for ANY challenge

## What to expect from ALL FOUR solutions:



#### **Fast Installation**

Installs faster than drywall and other competitors' products.



#### **Superior Durability**

Built to last, our systems are the most durable in their market segment.



#### **Reusable & Waste Reducing**

Reused and reconfigured on hundreds of jobs for years, reducing waste.



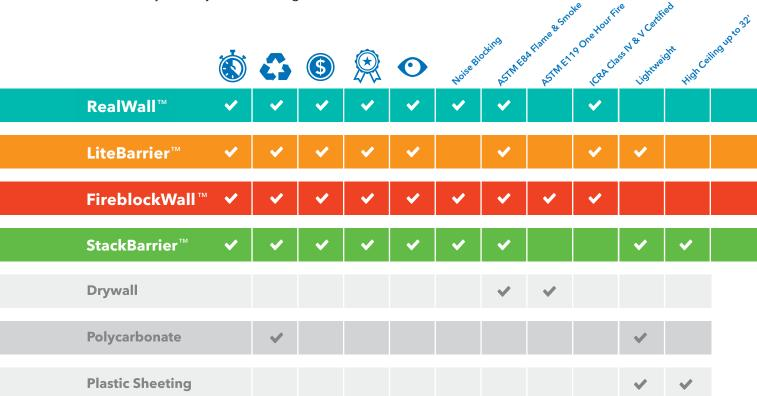
#### **Cost Savings**

Our systems pay for themselves after just 3 to 5 uses.



#### **Great Looking**

Our attractive systems blend into the existing environment.





### Raising the Standards

STARC® Systems has built a reputation for raising the standard where other containment options fall short. We're faster, safer, greener and offer unmatched durability that improves project margins. With STARC, owners and occupants will appreciate a "better experience" around your build. You can expect clean finished temporary walls that contain dusty messes, block renovation noise, and improve safety and security. We have something to solve any containment challenge in the field, including tall ceilings, and one-hour fire-rated walls. STARC truly is "Undisrupting Renovation."

# Healthcare

### Safe, quiet hospitals help healing.

Healthcare facilities must always provide a high level of care, even if they're undergoing renovations. That's why top hospitals and contractors in all 50 states trust STARC to protect patients and staff from construction dust and infectious pathogens.

All our great looking panels exceed ICRA Class IV and V requirements when installed properly and are easy to clean and sanitize. STARC eliminates renovation disturbances and improves patient satisfaction.

This is the best solution I have seen for keeping the patient population protected from noise, dust and any other potentially hazardous materials during renovations in a hospital environment.

#### **DANIELA SKALINA**

Central Maine Medical Center















# **Airports**

There's always something to hide away at airports, whether it's the construction of new facilities, renovating passenger areas, or creating new spaces for staff. STARC Systems keeps unsightly and loud renovations away from travelers and can be easily moved to the next location and reused. Plus, clients can add custom graphics, information or advertising to our great looking panels.







# **Life Sciences**

Labs and research facilities contain sensitive – and sometimes dangerous – samples. This makes containing renovation dust and infection control a top priority, which makes STARC Systems the top choice for containment. All our panels exceed ICRA Class IV and V requirements, and our negative air panels can prevent contaminants moving from space to space.







# **Data Centers**

Just a little dust or debris can critically damage servers and destroy massive amounts of valuable data. So when renovations occur around technical equipment, STARC Systems is the clear containment solution. Whereas cage systems to separate servers are unsightly and allow dust and debris in, STARC panels look great and can create an airtight seal.







# **Corporate Offices**

Work must go on – even when there are renovations. That's why STARC is a great choice for corporate offices. Great looking panels are perfect for highly visible areas like lobbies and RealWall's ability to reduce noise by up to 50% helps construction go unnoticed by employees and clients. Because contractors can quickly, easily and quietly put up 100 feet of wall in under an hour, disruptions to day-to-day operations are minimal.







# **Hospitality**

Schools have a lot going on and it is sometimes necessary to do construction during the school year or to block off classrooms for renovation. STARC Systems allows for work to be done without disrupting the school day. Our systems are built to be rugged, stable and durable, so getting banged into by contractors, staff or students won't put a dent in them.







# **Education**

Schools have a lot going on and it is sometimes necessary to do construction during the school year or to block off classrooms for renovation. STARC Systems allows for work to be done without disrupting the school day. Our systems are built to be rugged, stable and durable, so getting banged into by contractors, staff or students won't put a dent in them.









# **Emergency Response Isolation**





# **Before**

# Create surge capacity using your existing facility space.

Unprecedented healthcare challenges require innovative solutions. Only STARC provides healthcare organizations with the speed and flexibility to instantly create freestanding isolation rooms, negative air pressure rooms, anterooms and other isolation solutions. With STARC, you'll be ready to prevent the spread of harmful viruses and keep patients and healthcare workers safe.



rooms



**Emergency** isolation anteroom



**Emergency** isolation hallway



Exceeds ICRA Class IV and V requirements



Easily disinfected and sterilized

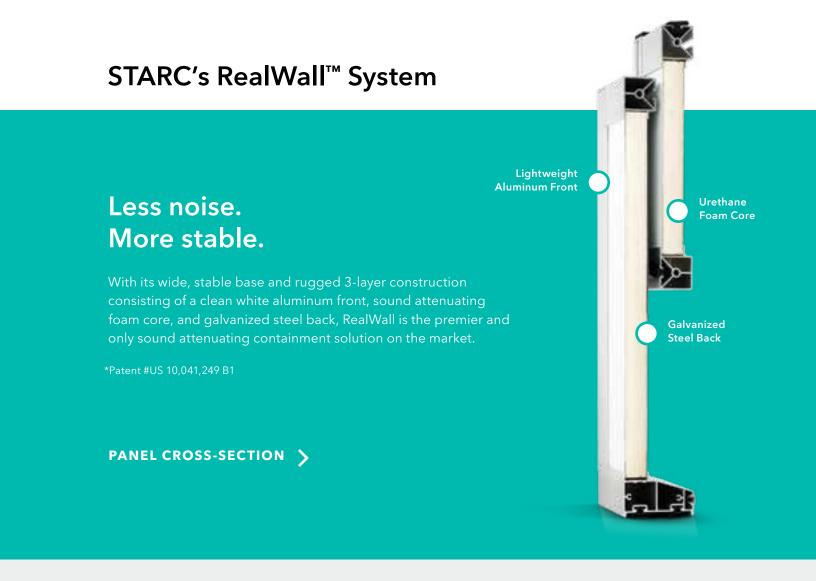


Quick and easy to install



Can be reconfigured and expanded





## Multiple widths that offer unlimited configuration options.



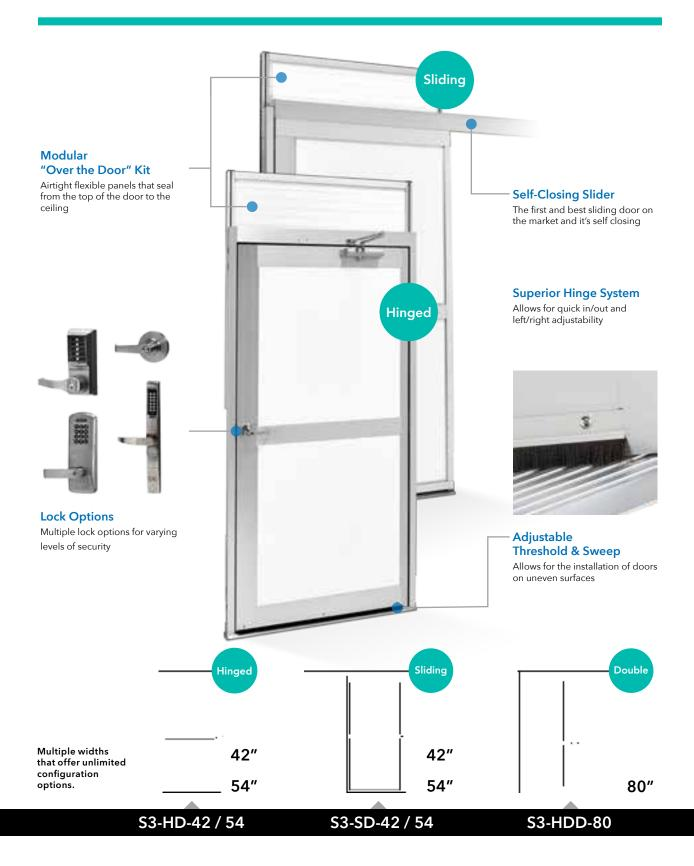
# RealWall™ Fully Adjustable Panels



# RealWall™ Fully Integrated Negative Air Panels



# RealWall™ Rugged Hinged & Sliding Doors

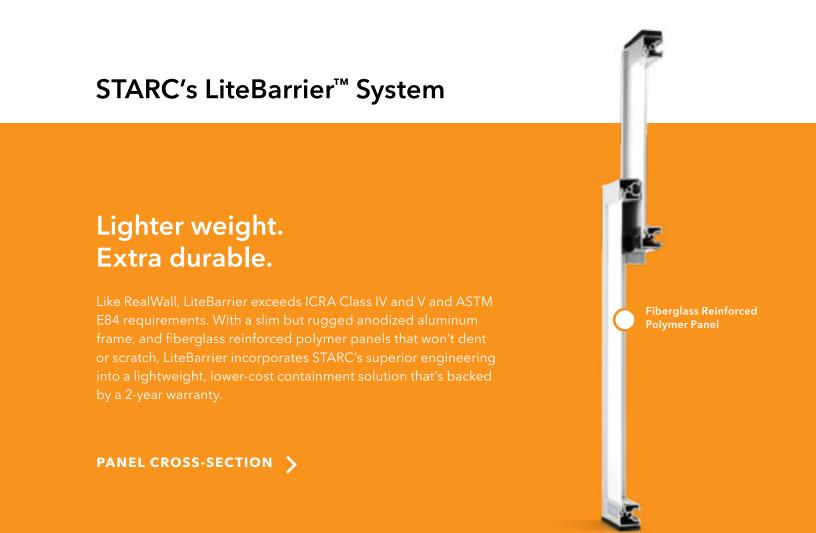




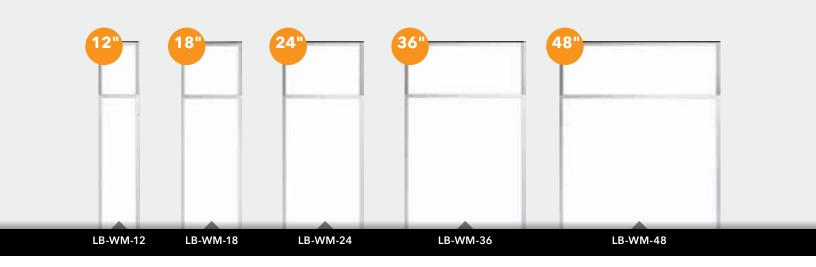
# The premier solution in lightweight temporary containment.

solution available.

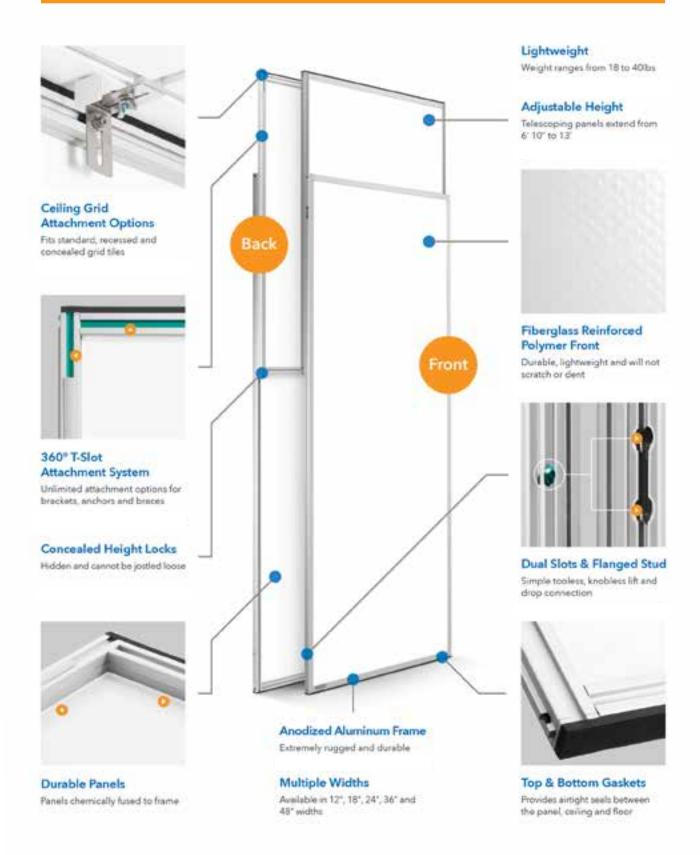
LIGHTER WEIGHT. **EXTRA DURABLE.** 



## Multiple widths that offer unlimited configuration options.



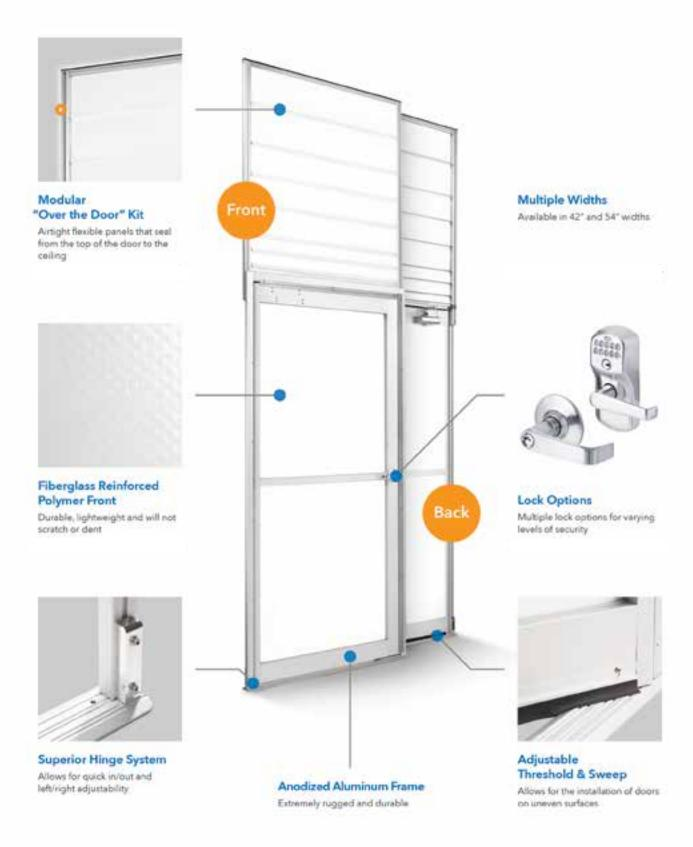
# LiteBarrier™ Lightweight & Durable Panels



# LiteBarrier™ Fully Integrated Negative Air Panels



# LiteBarrier<sup>™</sup> Versatile Hinged Doors







### Flexible Corner

#### **Containment Challenge**

Irregular job site configurations or layouts that contain several peculiar angles or curved walls.

#### **STARC Solution**

Flexible corners telescope with the panel, provide an airtight seal and can form inside or outside corners ranging from 15° to 90°. Using multiple flexible corners allows for the creation of curved walls.

RealWall™

S3-FC

LB-FC



### **Wall Interface**

### **Containment Challenge**

Customizing temporary containment to create an airtight seal between the edge of the system and the wall or dealing with existing non-plumb walls.

#### **STARC Solution**

Attaching to either the left or right side of the panel, the wall interface telescopes both horizontally and vertically to create an airtight seal, filling the gap between the panel's edge and the existing wall.

#### RealWall™

10' 3" Left: **S1-LWI** 10' 3" Right: **\$1-RWI** 12' Left: **\$1-LWI-12** 12' Right: **\$1-RWI-12** 

10' 3" Left: **LB-LWI** 10' 3" Right: **LB-RWI** LB-LWI-13 13' Left: 13' Right: **LB-RWI-13** 



### **Filler Panel**

### **Containment Challenge**

Wall irregularities and obstacles like handrails or heating units that make it difficult to create an airtight seal.

#### **STARC Solution**

Filler panels that can be easily customized in the field to fit around wall irregularities and then attached to a STARC panel to create an airtight seal.

#### RealWall™

10' 3": **S1-FP** 12': **S1-FP12** 

10' 3" Left: **LB-LFP** 10' 3" Right: LB-RFP 13' Left: LB-LFP-13 13' Right: LB-RFP-13



### Floor Brace

### **Containment Challenge**

Tall, open spaces that make attaching containment walls to a ceiling impractical.

#### **STARC Solution**

Connecting via the panel's 360° attachment system, STARC floor braces provide two points of contact when ceiling attachments aren't possible.

To keep panels secure and anchored in place, each floor brace must be anchored to the floor or attached to a 2" x 6" piece of wood that is then weighted down with multiple heavy objects such as sandbags.

RealWall™

S1-FPB

LB-FPB



# **Ceiling Brace**

### **Containment Challenge**

Ceilings that exceed standard heights, yet must be used to secure and anchor containment walls.

#### **STARC Solution**

Ceiling braces extend 2' to 6' beyond the top of the telescoping panel to reach taller ceilings. One end easily connects to the panel's 360° attachment system and the other is securely anchored to the ceiling, providing the panel with stability.

Real	Wa	тм

#### LiteBarrier\*\*

24" Long:	S1-TB24	24" Long:	LB-TB24
36" Long:	S1-TB36	36" Long:	LB-TB36
48" Long:	S1-TB48	48" Long:	LB-TB48
72" Long:	S1-TB72	72" Long:	LB-TB72



### **Panel Cart**

### **Containment Challenge**

Projects spanning multiple phases or locations and requiring the constant disassembling, storage, moving, and reassembling of containment walls.

#### **STARC Solution**

Panel carts that safely, securely and easily transport and store up to 8 RealWall 42" panels (28 linear feet) or 14 LiteBarrier 48" panels (56 linear feet) and 24' of FireblockWall panels. They come standard with 5" locking, swivel casters and can be upgraded to 8" casters for easier handling across ramps and loading into trucks.

RealWall™

S1-MC

S1-MC



### 'T' Intersection

### **Containment Challenge**

Job sites that require walls to go around corners or need multiple containment walls to connect at one point.

#### **STARC Solution**

The 'T' Intersection allows for multiple panels to connect to each other at a 90° angle.



Left: **S1-OT-L** Right: **S1-OT-R** 

Left: LB-OT-L Right: LB-OT-R



# **Panel Top Air Duct**

### **Containment Challenge**

Sensitive areas where a negative air environment is needed but renovation dust on the floor must be left undisturbed.

#### STARC Solution

A ceiling exhaust port that vents air away from the floor to minimize disturbing dust and pathogens.

RealWall™

24" Wide: **\$3-TAD-24** 32" Wide: **S3-TAD-32** 



LiteBarrier to RealWall Adapter



LiteBarrier to Polycarbonate Adapter

# **LiteBarrier Adapters**

### **Containment Challenge**

Situations where multiple containment products are being used, or when expanding existing containment inventory with another product.

#### **STARC Solution**

Two specialized adapters: one that creates an airtight seal between LiteBarrier and RealWall and another that enables LiteBarrier to connect with polycarbonate systems.

RealWall™

LB-S3

LiteBarrier"

LB-PC



# Stops fire. Saves time.

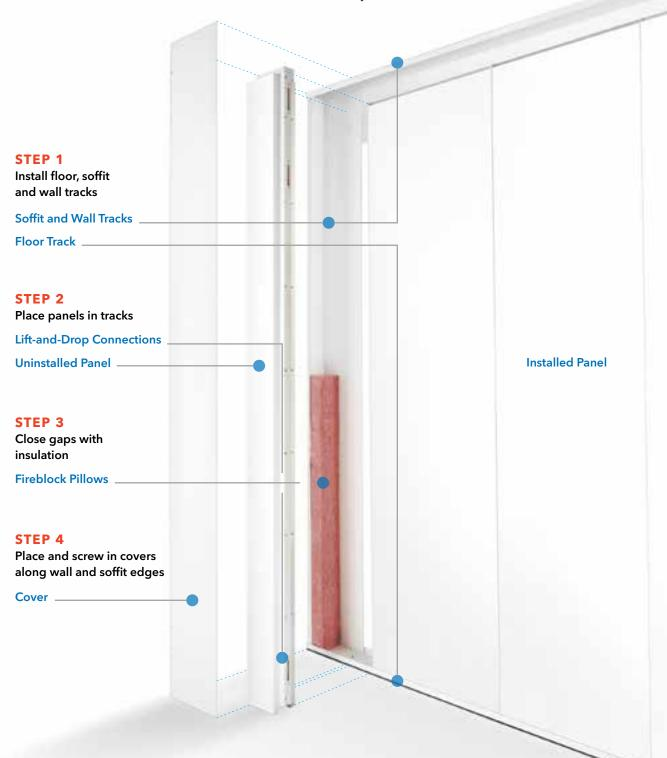
FireblockWall is the first of its kind reusable one hour fire-rated temporary containment system. It installs four times faster than drywall, saving time and money. It meets four industry fire codes, including the critical certification for a one-hour fire barrier - and it satisfies ICRA Class IV and V guidelines. As the only safe and sustainable solution that can be used over and over, FireblockWall delivers unmatched performance and durability.



Meets ASTM E119, ASTM E84, NFPA 241, and IBC requirements.

### **How It Works**

Contractors and their crews love STARC® for its simple, intuitive and fast installation. FireblockWall™ offers that same ease of setup. With lift-and-drop connections and telescoping tracks, you can install fire-rated containment four times faster than drywall.



# FireblockWall™ Panels



#### One-hour fire-rated

Meets ASTM E119, ASTM E84, NFPA 241, and IBC requirements.



#### Lift & Drop Assembly


Tongue and groove panels with T-slot connections allow for quick installation and an airtight seal between panels. No tools required.

#### **Proprietary Inner Core**

Provides a certified one-hour fire rating and superior noise-blocking, with an STC rating of 40.

#### **Galvanized Steel**

Provides extra durability and years of reuse.



#### **Extension Panels**

When required, 6" or 12" filler panels can be added to larger panels to create additional height.

#### **Multiple Heights**

Two standard heights: 92" or 104", which can accommodate 8' to 10' ceiling heights.



#### **Multiple Widths**

Three standard widths: 6", 12" and 24".





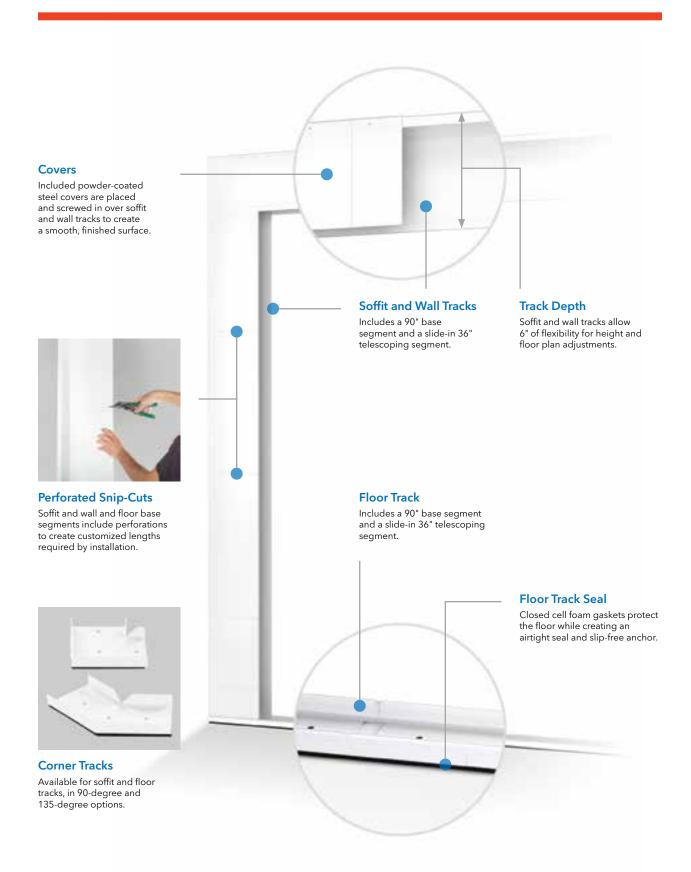
#### **Exceeds ICRA Class IV** and V

Panel design and gaskets create airtight seals that contain dangerous dust, debris and pathogens. Meets NFPA 241 standards and pre-approved by HCAI.

#### **Powder Coated Surface**

Attractive finish blends into existing environment. Surface is easy to clean and readily accepts vinyl graphics.

# FireblockWall™ Tracks



# FireblockCap<sup>™</sup>



# FireblockWall™ Negative Air & Air Monitoring Panels



# FireblockWall™ Doors

#### **Fire-Rated Door**

Commercial steel door is certified for fire safety and provides clearance area 80" high and 39" wide. Door opens either left or right.

#### **Fire-Rated Closer**

One-hour fire-rated Yale hinged closer.



#### **Fire-Rated Handles**

Three options to fit your needs: Yale Lever handle, Schlage electronic keypad or Kaba mechanical push button entry lockset all available with interchangeable cores

#### **Door Frame Module**

Standard 48" wide x 92" or 104" high module integrates into the wall system seamlessly.



# FireblockWall™ Corners and Accessories



#### **Tool Kit**

Make installation fast and easy with (2) dual-cup vacuum handles, (1) roll of double-sided carpet tape, (40) foam pads, (100) #10 x 3/4" self-drilling screws, and (1) 5/32" T-Handle Allen Wrench.








**Grid Clips** 

Designed specifically for FireblockWall to allow you to hang soffit tracks from the ceiling grid.

FB-FGC, FB-FGC3 Grid Clip: Lateral Brace Clip: FB-SLBC (not shown)



# More height. More versatility.

STARC-it! And stack-it with StackBarrier, the tallest most versatile reusable construction barrier available. Start projects faster and raise safety installation and maintain critical ASTM E84 Class A fire safety standards as an installed assembly.



**REACH HIGHER** 8 to 32-feet

# StackBarrier<sup>™</sup> Panels

#### Built-in stability. Angled flex. Flame and smoke safety.

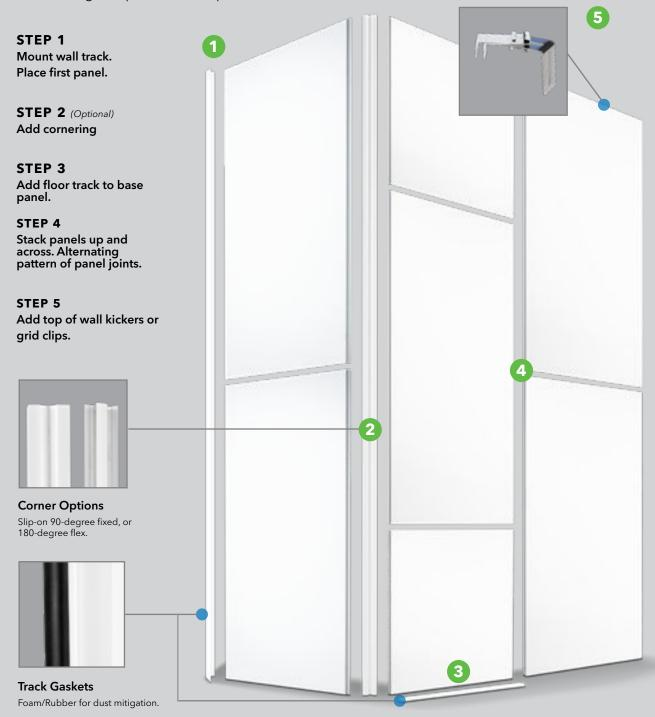
Reach higher with design choices that enable quick, straight-run panel to panel builds, or tall frameless build-ups for large open areas without sacrificing fire and life safety standards.



 $<sup>{}^{\</sup>star}\text{Certification}$  pending. Flame and smoke spread rating reports available upon request.

### **How it Works**

StackBarrier's panel design and install-as-you-go perimeter tracks simplify installation. Avoid complicated centering line layouts and wall frame build-out. Panels designs include built-in angled flex and 180-degree cornering options to match virtually any temporary containment layout in the field. Staggering panel joints provide structural rigidity while building up and across. Panels connect to each other through simple lift-and-drop connections.



# Doors and Accessories. Versatility built-in





# **SKU Listings**

## RealWall™ SKU Listings

NAME		
	DETAILS	SKU
PANELS	40004440100	62 14/04 42
12" Panel	12" W; 10'-3" max ht.	S3-WM-12
18" Panel	18" W; 10'-3" max ht.	S3-WM-18
24" Panel	24" W; 10'-3" max ht.	S3-WM-24
32" Panel	32" W; 10'-3" max ht.	S3-WM-32
42" Panel	42" W; 10'-3" max ht.	S3-WM-42
PANELS EXTENSION 12' Panels		C2 \A/N 41 2
12 Paneis	Ask about telescoping panel options up to 12'	S3-WM12-
Panel Extensions	Ask about stackable extension panels, an additional 6-feet per extension	E-RWWM-
<b>NEGATIVE AIR PANE</b>		
18" Negative Air Panel	18" W; 12" duct vent with adjustable shutter; 10'-3" max ht.	S3-AIR-18
24" Negative Air Panel	24" W; 12" duct vent with adjustable shutter; 10'-3" max ht.	S3-AIR-24
32" Negative Air Panel	32" W; 12" duct vent with adjustable shutter; 10'-3" max ht.	S3-AIR-32
42" Negative Air Panel	42" W; 12" duct vent with adjustable shutter; 10'-3" max ht.	S3-AIR-42
Recording Digital	Single room, wall mounted, recording digital differential	S1-RPM-RT1
Pressure Monitor	pressure monitor	31-KMIN-K11
PANEL ACCESSORIE	S	
180° Flexible Corner	90-180 deg. 12 ft. Max Height	S3-FC
Left Wall Interface	The extendable module creates a seal with the wall from 2 3/4" to 4 1/2"; 10'-3" max ht.	S1-LWI
Right Wall Interface	The extendable module creates a seal with the wall from 2 $3/4$ " to 4 $1/2$ "; $10'-3$ " max ht.	S1-RWI
Filler Panel Kit	Allows for a custom width wall interface, or use it to seal around wall protrusions like handrails; 10'-3" max ht.	S1-FP
In-line Filler Panel Kit	Allows for a custom width panel in-line between 2 wall modules; Includes 12" Coroplast material; 10'-3" max ht.	S3-IFP
Left 'T' Intersection	The module allows for a 90° mating of panels (white panel front shows to the left)	S1-OT-L
Right 'T' Intersection	The module allows for a 90° mating of panels (white panel front shows to the right)	S1-OT-R
Inside 'T' Connector Kit	intersecting panel on the construction side	S3-IT
24" Panel Top Air Duct	A ceiling exhaust port for 24" negative air panels; Pressure ports not included	S3-TAD-24
32" Panel Top Air Duct	A ceiling exhaust port for 32" negative air panels; Pressure ports not included	S3-TAD-32
HINGED DOORS	42" W. Handlaget & classes not included	S3-HD-42
42" Hinged Door	42" W; Handleset & closer not included	33-HD-42
42" Hinged Door with Lever Handleset	42" W; Handleset & closer	S3-HD-42H
42" Hinged Door with Electronic Handleset	42" W; Electronic pushbutton handleset, key override & closer	S3-HD-42E
42" Hinged Door with	42" W; Mechanical pushbutton handleset, key override	C2 LID 401:
Mechanical Handleset	& closer	S3-HD-42M
42" Hinged Door with Crash Bar	42" W; Crash bar operator with key override & closer	S3-HD-42CB
54" Hinged Door	54" W; Handleset & closer not included	S3-HD-54
54" Hinged Door with Lever Handleset	54" W; Handleset & closer	S3-HD-54H
54" Hinged Door with Electronic Handleset	54" W; Electronic pushbutton handleset, key override & closer	S3-HD-54E
54" Hinged Door with Mechanical Handleset	\$\frac{5}{4}\times W; Mechanical pushbutton handleset, key override & closer	S3-HD-54M
54" Hinged Door with Crash Bar	54" W; Crash bar operator with key override & closer	S3-HD-54CB

	DETAILS	CKII
NAME	DETAILS	SKU
HINGED DOORS WI	TH GLASS	
42" Hinged Door with Vision Panel	42" W; Vision panel, handleset & closer *	S3-HD-42H-VP
54" Hinged Door with Vision Panel	54" W; Vision panel, handleset & closer *	S3-HD-54H-VP
	*Ask about glass options	
12' HINGED DOOR		
42" Hinged Door	42" W; Handleset & closer not included; 12' max ht.	S3-HD12-42
42" Hinged Door with	42" W; handleset & closer; 12' max ht.	S3-HD12-42H
Lever Handleset 54" Hinged Door	54" W; Handleset & closer not included; 12' max ht.	S3-HD12-54
54" Hinged Door with	54" W; handleset & closer; 12' max ht.	S3-HD12-54H
Lever Handleset	34 W, Harrareset & closer, 12 max no.	33 115 12 3411
SLIDING DOORS		
42" Sliding Door with Deadlatch	42" W; ICU latch, locking deadlatch, key cylinder & thumb turn	S3-SD-42
42" Sliding Door with Electronic Lockset	42" W; ICU latch & electronic pushbutton entry lockset	S3-SD-42E
54" Sliding Door with Deadlatch	54" W; ICU latch, locking deadlatch, key cylinder & thumb turn	S3-SD-54
54" Sliding Door with Electronic Lockset	54" W; ICU latch & electronic pushbutton entry lockset	S3-SD-54E
DOUBLE DOORS		
80" Double Door	Hinged; with OTD Kit, Hardware Spares, WITHOUT Handleset and Closer	S3-HDD-80
80" Double Door, Electronic lockset	Hinged; with OTD Kit, Hardware Spares, Electronic Pushbutton Lockset, and Closer	S3-HDD-80E
80" Double Door, Handle set	Hinged; with OTD Kit, Hardware Spares, Handleset and	S3-HDD-80H
80" Double Door.	Closer Hinged; with OTD Kit, Hardware Spares, Mechanical	
Mechanical lockset	Pushbutton Lockset, and Closer	S3-HDD-80M
DOOR ACCESSORIE		
Lever Handleset	Comes with a standard key cylinder & satin chrome finish	S3-SHS
SFIC Lever Handleset	Comes with a SFIC (BEST) cylinder configuration (key core not included) & satin chrome finish	S3-SHS-SFIC
Mechanical Handleset	Hinged door mechanical pushbutton entry handleset & key override	S3-H-MKEY
Electronic Handleset	Hinged door electronic pushbutton entry handleset & key override	S1-H-EKEY
	ILING ANCHORING ACCESSORIES	
Ceiling Grid Clip	9/16"-15/16" flush tile ceiling grid clip	S1-FGC
Angle Bracket	Floor/wall angle bracket	S1-FWB
Dual Nut Angle Bracket	Dual nut floor/wall angle bracket	S1-AB
5/8" Offset Bracket	5/8" offset drywall bracket & hardware	S1-BDW
Joiner Plate	Quad screw joiner plate	S1-JP
Interface Bracket	Panel top drywall interface bracket	S1-PTB
Floor Panel Brace	Braces panels to the floor when ceiling attachments are not possible	S3-FPB
24" Diagonal Brace	24" long panel top diagonal brace	S1-TB24
36" Diagonal Brace	36" long panel top diagonal brace	S1-TB36
48" Diagonal Brace	48" long panel top diagonal brace	S1-TB48
72" Diagonal Brace	72" long panel top diagonal brace	S1-TB72

## **LiteBarrier™ SKU Listings**

NAME	DETAILS	SKU
PANELS		
12" Panel	12" W; 10'-3" max ht.	LB-WM-12
18" Panel	18" W; 10'-3" max ht.	LB-WM-18
24" Panel	24" W; 10'-3" max ht.	LB-WM-24
36" Panel	36" W; 10'-3" max ht.	LB-WM-36
48" Panel	48" W; 10'-3" max ht.	LB-WM-48
PANELS EXTENTION 13' Panels	Ask about telescoping panel options up to 13'	LB-WM13-
13 raileis	Ask about stackable extension panels, an additional	FD-AAIALL2-
Panel Extensions	6-feet per extension	E-LBWM-
NEGATIVE AIR PAN		
	24" W: 12" duct yent with adjustable shutter:	LD AID OA
24" Negative Air Panel	10'-3" max ht.	LB-AIR-24
Recording Digital	Single room, wall mounted, recording digital differential	S1-RPM-RT1
Pressure Monitor	pressure monitor	31-1(1101-1(11
Digital Pressure	Digital differential pressure gauge	LB-DPM
Monitor		
PANEL ACCESSORIE 15°-90°	iS .	
Flexible Corner	Allows for 15° to 90° of flexibility; 12' max ht.	LB-FC
	The extendable module creates a seal with the wall from	
Left Wall Interface	5" to 6 3/4";10'-3" max ht.	LB-LWI
	The extendable module creates a seal with the wall from	
Right Wall Interface	5" to 6 3/4"; 10'-3" max ht.	LB-RWI
Laft Cillan Demail 17th	Allows for a custom width wall interface, or use it to seal	LDIED
Left Filler Panel Kit	around wall protrusions like handrails; 10'-3" max ht.	LB-LFP
Right Filler Panel Kit	Allows for a custom width wall interface, or use it to seal	LB-RFP
girci inci i anei Kit	around wall protrusions like handrails; 10'-3" max ht.	LO INI
In-line Filler Panel Kit	Allows for a custom width panel in-line between 2 wall	LB-IFP
	modules; Includes 12" Coroplast material; 10'-3" max ht.	
Left 'T' Intersection	The module allows for a 90° mating of panels	LB-OT-L
	(panel front shows to the left) The module allows for a 90° mating of panels	
Right 'T' Intersection	(panel front shows to the right)	LB-OT-R
1 1 1 17 6 1 10	Allows for additional connection & seal for an	LDIT
Inside 'T' Connector Kit	intersecting panel on the construction side	LB-IT
STARC RealWall	Allows the STARC RealWall & LiteBarrier systems to have	LB-S3
Adapter	a left/right connection	LD-33
Polycarbonate	Allows the STARC LiteBarrier system & a polycarbonate	LB-PC
Adapter	system to have a left/right connection	
HINGED DOORS	system to have a left/right connection	
HINGED DOORS 42" Hinged Door with	system to have a left/right connection  42" W; Lever handleset & door closer	LB-HD-42H
HINGED DOORS 42" Hinged Door with Lever Handleset	42" W; Lever handleset & door closer	LB-HD-42H
HINGED DOORS 42" Hinged Door with Lever Handleset 42" Hinged Door with	42" W; Lever handleset & door closer 42" W; Electronic pushbutton handleset, key override	
HINGED DOORS 42" Hinged Door with Lever Handleset	42" W; Lever handleset & door closer 42" W; Electronic pushbutton handleset, key override & closer	LB-HD-42H LB-HD-42E
HINGED DOORS 42" Hinged Door with Lever Handleset 42" Hinged Door with Electronic Handleset	42" W; Lever handleset & door closer 42" W; Electronic pushbutton handleset, key override	LB-HD-42H
HINGED DOORS 42" Hinged Door with Lever Handleset 42" Hinged Door with Electronic Handleset 54" Hinged Door with Lever Handleset 54" Hinged Door with	42" W; Lever handleset & door closer 42" W; Electronic pushbutton handleset, key override & closer 54" W; Lever handleset & door closer 54" W; Electronic pushbutton handleset, key override &	LB-HD-42H LB-HD-42E LB-HD-54H
HINGED DOORS 42" Hinged Door with Lever Handleset 42" Hinged Door with Electronic Handleset 54" Hinged Door with Lever Handleset 54" Hinged Door with Electronic Handleset	42" W; Lever handleset & door closer 42" W; Electronic pushbutton handleset, key override & closer 54" W; Lever handleset & door closer	LB-HD-42H LB-HD-42E
HINGED DOORS 42" Hinged Door with Lever Handleset 42" Hinged Door with Electronic Handleset 54" Hinged Door with Lever Handleset 54" Hinged Door with	42" W; Lever handleset & door closer 42" W; Electronic pushbutton handleset, key override & closer 54" W; Lever handleset & door closer 54" W; Electronic pushbutton handleset, key override & closer. Ask about telescoping options up to 13'	LB-HD-42H LB-HD-42E LB-HD-54H
HINGED DOORS 42" Hinged Door with Lever Handleset 42" Hinged Door with Electronic Handleset 54" Hinged Door with Lever Handleset 54" Hinged Door with Electronic Handleset	42" W; Lever handleset & door closer 42" W; Electronic pushbutton handleset, key override & closer 54" W; Lever handleset & door closer 54" W; Electronic pushbutton handleset, key override & closer. Ask about telescoping options up to 13' Sliding Door with Frame, OTD Kit, Hardware Kit, Track	LB-HD-42H LB-HD-42E LB-HD-54H
HINGED DOORS 42" Hinged Door with Lever Handleset 42" Hinged Door with Electronic Handleset 54" Hinged Door with Lever Handleset 54" Hinged Door with Electronic Handleset 54" Hinged Door with Electronic Handleset SLIDING DOORS 42" Sliding Door	42" W; Lever handleset & door closer 42" W; Electronic pushbutton handleset, key override & closer 54" W; Lever handleset & door closer 54" W; Electronic pushbutton handleset, key override & closer. Ask about telescoping options up to 13' Sliding Door with Frame, OTD Kit, Hardware Kit, Track Support, and Handleset	LB-HD-42H LB-HD-42E LB-HD-54H LB-HD-54E
HINGED DOORS 42" Hinged Door with Lever Handleset 42" Hinged Door with Electronic Handleset 54" Hinged Door with Lever Handleset 54" Hinged Door with Electronic Handleset SLIDING DOORS 42" Sliding Door 42" Sliding Door,	42" W; Lever handleset & door closer 42" W; Electronic pushbutton handleset, key override & closer 54" W; Lever handleset & door closer 54" W; Electronic pushbutton handleset, key override & closer. Ask about telescoping options up to 13' Sliding Door with Frame, OTD Kit, Hardware Kit, Track Support, and Handleset Sliding Door with Frame, OTD Kit, Hardware Kit, Track	LB-HD-42H LB-HD-42E LB-HD-54H LB-HD-54E
HINGED DOORS 42" Hinged Door with Lever Handleset 42" Hinged Door with Electronic Handleset 54" Hinged Door with Lever Handleset 54" Hinged Door with Electronic Handleset SLIDING DOORS 42" Sliding Door 42" Sliding Door, Electronic handleset	42" W; Lever handleset & door closer 42" W; Electronic pushbutton handleset, key override & closer 54" W; Lever handleset & door closer 54" W; Electronic pushbutton handleset, key override & closer. Ask about telescoping options up to 13'  Sliding Door with Frame, OTD Kit, Hardware Kit, Track Support, and Handleset Sliding Door with Frame, OTD Kit, Hardware Kit, Track Support, and Electronic Handleset	LB-HD-42H LB-HD-42E LB-HD-54H LB-HD-54E LB-SD-42 LB-SD-42E
HINGED DOORS 42" Hinged Door with Lever Handleset 42" Hinged Door with Electronic Handleset 54" Hinged Door with Lever Handleset 54" Hinged Door with Electronic Handleset SLIDING DOORS 42" Sliding Door 42" Sliding Door,	42" W; Lever handleset & door closer 42" W; Electronic pushbutton handleset, key override & closer 54" W; Lever handleset & door closer 54" W; Electronic pushbutton handleset, key override & closer. Ask about telescoping options up to 13' Sliding Door with Frame, OTD Kit, Hardware Kit, Track Support, and Handleset Sliding Door with Frame, OTD Kit, Hardware Kit, Track	LB-HD-42H LB-HD-42E LB-HD-54H LB-HD-54E
HINGED DOORS 42" Hinged Door with Lever Handleset 42" Hinged Door with Electronic Handleset 54" Hinged Door with Lever Handleset 54" Hinged Door with Electronic Handleset 54" Sliding Door 42" Sliding Door 42" Sliding Door, Electronic handleset 54" Sliding Door 54" Sliding Door,	42" W; Lever handleset & door closer 42" W; Electronic pushbutton handleset, key override & closer 54" W; Lever handleset & door closer 54" W; Electronic pushbutton handleset, key override & closer. Ask about telescoping options up to 13'  Sliding Door with Frame, OTD Kit, Hardware Kit, Track Support, and Handleset Sliding Door with Frame, OTD Kit, Hardware Kit, Track Support, and Electronic Handleset Sliding Door with Frame, OTD Kit, Hardware Kit, Track Support, and Electronic Handleset	LB-HD-42H LB-HD-42E LB-HD-54H LB-HD-54E LB-SD-42 LB-SD-42E LB-SD-54
HINGED DOORS 42" Hinged Door with Lever Handleset 42" Hinged Door with Electronic Handleset 54" Hinged Door with Lever Handleset 54" Hinged Door with Electronic Handleset 54" Sliding Door 42" Sliding Door 42" Sliding Door 54" Sliding Door 54" Sliding Door 54" Sliding Door Electronic handleset	42" W; Lever handleset & door closer 42" W; Electronic pushbutton handleset, key override & closer 54" W; Lever handleset & door closer 54" W; Electronic pushbutton handleset, key override & closer. Ask about telescoping options up to 13'  Sliding Door with Frame, OTD Kit, Hardware Kit, Track Support, and Handleset Sliding Door with Frame, OTD Kit, Hardware Kit, Track Support, and Electronic Handleset Sliding Door with Frame, OTD Kit, Hardware Kit, Track Support, and Handleset Sliding Door with Frame, OTD Kit, Hardware Kit, Track Support, and Handleset	LB-HD-42H LB-HD-42E LB-HD-54H LB-HD-54E LB-SD-42 LB-SD-42E
HINGED DOORS 42" Hinged Door with Lever Handleset 42" Hinged Door with Electronic Handleset 54" Hinged Door with Lever Handleset 54" Hinged Door with Electronic Handleset 54" Sliding Door 42" Sliding Door 42" Sliding Door, Electronic handleset 54" Sliding Door 54" Sliding Door,	42" W; Lever handleset & door closer 42" W; Electronic pushbutton handleset, key override & closer 54" W; Lever handleset & door closer 54" W; Electronic pushbutton handleset, key override & closer. Ask about telescoping options up to 13' Sliding Door with Frame, OTD Kit, Hardware Kit, Track Support, and Handleset Sliding Door with Frame, OTD Kit, Hardware Kit, Track Support, and Electronic Handleset Sliding Door with Frame, OTD Kit, Hardware Kit, Track Support, and Handleset Sliding Door with Frame, OTD Kit, Hardware Kit, Track Support, and Electronic Handleset Sliding Door with Frame, OTD Kit, Hardware Kit, Track Support, and Electronic Handleset	LB-HD-42H LB-HD-42E LB-HD-54H LB-HD-54E LB-SD-42 LB-SD-42E LB-SD-54
HINGED DOORS 42" Hinged Door with Lever Handleset 42" Hinged Door with Electronic Handleset 54" Hinged Door with Lever Handleset 54" Hinged Door with Electronic Handleset 54" Sliding Door 42" Sliding Door 42" Sliding Door 54" Sliding Door 54" Sliding Door 54" Sliding Door Electronic handleset	42" W; Lever handleset & door closer  42" W; Electronic pushbutton handleset, key override & closer  54" W; Lever handleset & door closer  54" W; Electronic pushbutton handleset, key override & closer. Ask about telescoping options up to 13'  Sliding Door with Frame, OTD Kit, Hardware Kit, Track Support, and Handleset Sliding Door with Frame, OTD Kit, Hardware Kit, Track Support, and Electronic Handleset Sliding Door with Frame, OTD Kit, Hardware Kit, Track Support, and Handleset Sliding Door with Frame, OTD Kit, Hardware Kit, Track Support, and Electronic Handleset Sliding Door with Frame, OTD Kit, Hardware Kit, Track Support, and Electronic Handleset  Scomes with a standard key cylinder & satin	LB-HD-42H LB-HD-42E LB-HD-54H LB-HD-54E LB-SD-42 LB-SD-42E LB-SD-54
HINGED DOORS 42" Hinged Door with Lever Handleset 42" Hinged Door with Electronic Handleset 54" Hinged Door with Lever Handleset 54" Hinged Door with Electronic Handleset 54" Hinged Door with Electronic Handleset SLIDING DOORS 42" Sliding Door 42" Sliding Door Flectronic handleset 54" Sliding Door 54" Sliding Door, Electronic handleset	42" W; Lever handleset & door closer 42" W; Electronic pushbutton handleset, key override & closer 54" W; Electronic pushbutton handleset, key override & closer. 54" W; Electronic pushbutton handleset, key override & closer. Ask about telescoping options up to 13'  Sliding Door with Frame, OTD Kit, Hardware Kit, Track Support, and Handleset Sliding Door with Frame, OTD Kit, Hardware Kit, Track Support, and Electronic Handleset Sliding Door with Frame, OTD Kit, Hardware Kit, Track Support, and Handleset Sliding Door with Frame, OTD Kit, Hardware Kit, Track Support, and Electronic Handleset  S Comes with a standard key cylinder & satin chrome finish	LB-HD-42H LB-HD-54H LB-HD-54E LB-SD-42 LB-SD-42E LB-SD-54 LB-SD-54E
HINGED DOORS 42" Hinged Door with Lever Handleset 42" Hinged Door with Electronic Handleset 54" Hinged Door with Lever Handleset 54" Hinged Door with Electronic Handleset 54" Hinged Door with Electronic Handleset SLIDING DOORS 42" Sliding Door 42" Sliding Door Flectronic handleset 54" Sliding Door 54" Sliding Door, Electronic handleset	42" W; Lever handleset & door closer  42" W; Electronic pushbutton handleset, key override & closer  54" W; Electronic pushbutton handleset, key override & closer  54" W; Electronic pushbutton handleset, key override & closer. Ask about telescoping options up to 13'  Sliding Door with Frame, OTD Kit, Hardware Kit, Track Support, and Handleset  Sliding Door with Frame, OTD Kit, Hardware Kit, Track Support, and Electronic Handleset  Sliding Door with Frame, OTD Kit, Hardware Kit, Track Support, and Handleset  Sliding Door with Frame, OTD Kit, Hardware Kit, Track Support, and Electronic Handleset  S  Comes with a standard key cylinder & satin chrome finish  Hinged door electronic pushbutton handleset, key	LB-HD-42H LB-HD-54H LB-HD-54E LB-SD-42 LB-SD-42E LB-SD-54 LB-SD-54E
HINGED DOORS 42" Hinged Door with Lever Handleset 42" Hinged Door with Electronic Handleset 54" Hinged Door with Lever Handleset 54" Hinged Door with Electronic Handleset 54" Hinged Door with Electronic Handleset SLIDING DOORS 42" Sliding Door 42" Sliding Door, Electronic handleset 54" Sliding Door 54" Sliding Door, Electronic handleset DOOR ACCESSORIE Lever Handleset	42" W; Lever handleset & door closer  42" W; Electronic pushbutton handleset, key override & closer  54" W; Lever handleset & door closer  54" W; Electronic pushbutton handleset, key override & closer. Ask about telescoping options up to 13'  Sliding Door with Frame, OTD Kit, Hardware Kit, Track Support, and Handleset Sliding Door with Frame, OTD Kit, Hardware Kit, Track Support, and Electronic Handleset Sliding Door with Frame, OTD Kit, Hardware Kit, Track Support, and Handleset Sliding Door with Frame, OTD Kit, Hardware Kit, Track Support, and Electronic Handleset Scomes with a standard key cylinder & satin chrome finish Hinged door electronic pushbutton handleset, key override & closer	LB-HD-42H LB-HD-42E LB-HD-54H LB-HD-54E LB-SD-42 LB-SD-42E LB-SD-54 LB-SD-54E
HINGED DOORS 42" Hinged Door with Lever Handleset 42" Hinged Door with Electronic Handleset 54" Hinged Door with Lever Handleset 54" Hinged Door with Electronic Handleset 54" Hinged Door with Electronic Handleset 54" Sliding Door 42" Sliding Door, Electronic handleset 54" Sliding Door, Electronic handleset 54" Sliding Door, Electronic handleset Electronic handleset DOOR ACCESSORIE Lever Handleset Electronic Handleset FLOOR, WALL, & CE	42" W; Lever handleset & door closer 42" W; Electronic pushbutton handleset, key override & closer 54" W; Electronic pushbutton handleset, key override & closer. 54" W; Electronic pushbutton handleset, key override & closer. Ask about telescoping options up to 13'  Sliding Door with Frame, OTD Kit, Hardware Kit, Track Support, and Handleset Sliding Door with Frame, OTD Kit, Hardware Kit, Track Support, and Electronic Handleset Sliding Door with Frame, OTD Kit, Hardware Kit, Track Support, and Handleset Sliding Door with Frame, OTD Kit, Hardware Kit, Track Support, and Electronic Handleset  Comes with a standard key cylinder & satin chrome finish Hinged door electronic pushbutton handleset, key override & closer	LB-HD-42H LB-HD-42E LB-HD-54H LB-HD-54E  LB-SD-42 LB-SD-42E LB-SD-54 LB-SD-54 LB-HSE
HINGED DOORS 42" Hinged Door with Lever Handleset 42" Hinged Door with Electronic Handleset 54" Hinged Door with Lever Handleset 54" Hinged Door with Electronic Handleset 54" Hinged Door with Electronic Handleset 54" Sliding Door 42" Sliding Door, Electronic handleset 54" Sliding Door 54" Sliding Door, Electronic handleset DOOR ACCESSORIE Lever Handleset	42" W; Lever handleset & door closer 42" W; Electronic pushbutton handleset, key override & closer 54" W; Electronic pushbutton handleset, key override & closer 54" W; Electronic pushbutton handleset, key override & closer. Ask about telescoping options up to 13'  Sliding Door with Frame, OTD Kit, Hardware Kit, Track Support, and Handleset Sliding Door with Frame, OTD Kit, Hardware Kit, Track Support, and Electronic Handleset Sliding Door with Frame, OTD Kit, Hardware Kit, Track Support, and Handleset Sliding Door with Frame, OTD Kit, Hardware Kit, Track Support, and Electronic Handleset S Comes with a standard key cylinder & satin chrome finish Hinged door electronic pushbutton handleset, key override & closer  ILING ANCHORING ACCESSORIES 9/16"-15/16" flush tile ceiling grid clip	LB-HD-42H LB-HD-42E LB-HD-54H LB-HD-54E  LB-SD-42 LB-SD-42E LB-SD-54 LB-SD-54 LB-HS2 LB-HS2 LB-HSE LB-FGC
HINGED DOORS 42" Hinged Door with Lever Handleset 42" Hinged Door with Electronic Handleset 54" Hinged Door with Lever Handleset 54" Hinged Door with Lever Handleset 54" Sliding Door, Electronic Handleset Electronic Handleset COOR ACCESSORIE Lever Handleset Electronic Handleset Electronic Handleset Electronic Handleset Electronic Handleset Electronic Handleset FLOOR, WALL, & CE Ceiling Grid Clip Ultraline Ceilinig Grid Clip	42" W; Lever handleset & door closer 42" W; Electronic pushbutton handleset, key override & closer 54" W; Electronic pushbutton handleset, key override & closer. 54" W; Electronic pushbutton handleset, key override & closer. Ask about telescoping options up to 13'  Sliding Door with Frame, OTD Kit, Hardware Kit, Track Support, and Handleset Sliding Door with Frame, OTD Kit, Hardware Kit, Track Support, and Electronic Handleset Sliding Door with Frame, OTD Kit, Hardware Kit, Track Support, and Handleset Sliding Door with Frame, OTD Kit, Hardware Kit, Track Support, and Electronic Handleset S Comes with a standard key cylinder & satin chrome finish Hinged door electronic pushbutton handleset, key override & closer  **ILING ANCHORING ACCESSORIES** 9/16"-15/16" flush tile ceiling grid clip Ultraline flush tile ceiling grid clip	LB-HD-42H LB-HD-42E LB-HD-54H LB-HD-54E  LB-SD-42 LB-SD-42E LB-SD-54 LB-SD-54 LB-HS2 LB-HS2 LB-HSE LB-FGC LB-FGC-U
HINGED DOORS 42" Hinged Door with Lever Handleset 42" Hinged Door with Electronic Handleset 54" Hinged Door with Lever Handleset 54" Hinged Door with Lever Handleset 54" Siding Door 42" Sliding Door 42" Sliding Door, Electronic handleset 54" Sliding Door, Electronic handleset 54" Sliding Door 54" Sliding Door, Electronic handleset Electronic Handleset Celling Door, Electronic Handleset Corner Handleset Electronic Handleset Electronic Handleset Electronic Handleset FLOOR, WALL, & CE Ceiling Grid Clip Ultraline Ceiling Grid Clip Angle Bracket	42" W; Lever handleset & door closer 42" W; Electronic pushbutton handleset, key override & closer 54" W; Electronic pushbutton handleset, key override & closer 54" W; Electronic pushbutton handleset, key override & closer. Ask about telescoping options up to 13'  Sliding Door with Frame, OTD Kit, Hardware Kit, Track Support, and Handleset Sliding Door with Frame, OTD Kit, Hardware Kit, Track Support, and Electronic Handleset Sliding Door with Frame, OTD Kit, Hardware Kit, Track Support, and Handleset Sliding Door with Frame, OTD Kit, Hardware Kit, Track Support, and Electronic Handleset S Comes with a standard key cylinder & satin chrome finish Hinged door electronic pushbutton handleset, key override & closer  ILING ANCHORING ACCESSORIES 9/16"-15/16" flush tile ceiling grid clip	LB-HD-42H LB-HD-42E LB-HD-54H LB-HD-54E  LB-SD-42 LB-SD-42E LB-SD-54 LB-SD-54 LB-HS2 LB-HS2 LB-HSE LB-FGC
HINGED DOORS 42" Hinged Door with Lever Handleset 42" Hinged Door with Electronic Handleset 54" Hinged Door with Lever Handleset 54" Hinged Door with Lever Handleset 54" Hinged Door with Electronic Handleset SLIDING DOORS 42" Sliding Door, Electronic handleset 54" Sliding Door, Electronic handleset 54" Sliding Door, Electronic handleset Electronic Handleset Lever Handleset Electronic Handleset Electronic Handleset Electronic Handleset Electronic Handleset FLOOR, WALL, & CE Ceiling Grid Clip Ultraline Ceiling Grid Clip Angle Bracket Dual Nut	42" W; Lever handleset & door closer 42" W; Electronic pushbutton handleset, key override & closer 54" W; Electronic pushbutton handleset, key override & closer. 54" W; Electronic pushbutton handleset, key override & closer. Ask about telescoping options up to 13'  Sliding Door with Frame, OTD Kit, Hardware Kit, Track Support, and Handleset Sliding Door with Frame, OTD Kit, Hardware Kit, Track Support, and Electronic Handleset Sliding Door with Frame, OTD Kit, Hardware Kit, Track Support, and Handleset Sliding Door with Frame, OTD Kit, Hardware Kit, Track Support, and Electronic Handleset S Comes with a standard key cylinder & satin chrome finish Hinged door electronic pushbutton handleset, key override & closer  **ILING ANCHORING ACCESSORIES** 9/16"-15/16" flush tile ceiling grid clip Ultraline flush tile ceiling grid clip	LB-HD-42H LB-HD-42E LB-HD-54H LB-HD-54E  LB-SD-42 LB-SD-42E LB-SD-54 LB-SD-54 LB-HS2 LB-HS2 LB-HSE LB-FGC LB-FGC-U
HINGED DOORS 42" Hinged Door with Lever Handleset 42" Hinged Door with Electronic Handleset 54" Hinged Door with Lever Handleset 54" Hinged Door with Lever Handleset 54" Sliding Door 42" Sliding Door 42" Sliding Door, Electronic handleset 54" Sliding Door, Electronic handleset 54" Sliding Door, Electronic handleset DOOR ACCESSORIE Lever Handleset Electronic Handleset Electronic Handleset FLOOR, WALL, & CE Ceiling Grid Clip Ultraline Ceiling Grid Clip Angle Bracket Dual Nut Angle Bracket	42" W; Lever handleset & door closer 42" W; Electronic pushbutton handleset, key override & closer 54" W; Electronic pushbutton handleset, key override & closer 54" W; Electronic pushbutton handleset, key override & closer. Ask about telescoping options up to 13'  Sliding Door with Frame, OTD Kit, Hardware Kit, Track Support, and Handleset Sliding Door with Frame, OTD Kit, Hardware Kit, Track Support, and Electronic Handleset Sliding Door with Frame, OTD Kit, Hardware Kit, Track Support, and Handleset Sliding Door with Frame, OTD Kit, Hardware Kit, Track Support, and Electronic Handleset Scomes with a standard key cylinder & satin chrome finish Hinged door electronic pushbutton handleset, key override & closer  ILING ANCHORING ACCESSORIES 9/16"-15/16" flush tile ceiling grid clip Ultraline flush tile ceiling grid clip Floor/wall angle bracket Dual nut floor/wall angle bracket	LB-HD-42H LB-HD-42E LB-HD-54H LB-HD-54E  LB-SD-42 LB-SD-42E LB-SD-54 LB-SD-54 LB-FGC LB-FGC LB-FGC-U LB-FWB LB-AB
HINGED DOORS 42" Hinged Door with Lever Handleset 42" Hinged Door with Electronic Handleset 54" Hinged Door with Lever Handleset 54" Hinged Door with Lever Handleset 54" Hinged Door with Electronic Handleset SLIDING DOORS 42" Sliding Door, Electronic handleset 54" Sliding Door, Electronic handleset 54" Sliding Door, Electronic handleset Electronic Handleset DOOR ACCESSORIE Lever Handleset Electronic Handleset FLOOR, WALL, & CE Ceiling Grid Clip Ultraline Ceiling Grid Clip Angle Bracket Dual Nut Angle Bracket Joiner Plate	42" W; Lever handleset & door closer 42" W; Electronic pushbutton handleset, key override & closer 54" W; Lever handleset & door closer 54" W; Electronic pushbutton handleset, key override & closer. Ask about telescoping options up to 13' Sliding Door with Frame, OTD Kit, Hardware Kit, Track Support, and Handleset Sliding Door with Frame, OTD Kit, Hardware Kit, Track Support, and Electronic Handleset Sliding Door with Frame, OTD Kit, Hardware Kit, Track Support, and Handleset Sliding Door with Frame, OTD Kit, Hardware Kit, Track Support, and Handleset Sliding Door with Frame, OTD Kit, Hardware Kit, Track Support, and Electronic Handleset Sliding Door with Frame, OTD Kit, Hardware Kit, Track Support, and Electronic Handleset Sliding Door with Frame, OTD Kit, Hardware Kit, Track Support, and Electronic Handleset Sliding Door with Frame, OTD Kit, Hardware Kit, Track Support, and Electronic Handleset Sliding Door with Frame, OTD Kit, Hardware Kit, Track Support, and Electronic Handleset Sliding Door with Frame, OTD Kit, Hardware Kit, Track Support, and Electronic Handleset Sliding Door with Frame, OTD Kit, Hardware Kit, Track Support, and Handleset Sliding Door with Frame, OTD Kit, Hardware Kit, Track Support, and Electronic Handleset Sliding Door with Frame, OTD Kit, Hardware Kit, Track Support, and Electronic Handleset Sliding Door with Frame, OTD Kit, Hardware Kit, Track Support, and Electronic Handleset Sliding Door with Frame, OTD Kit, Hardware Kit, Track Support, and Electronic Handleset Sliding Door with Frame, OTD Kit, Hardware Kit, Track Support, and Electronic Handleset Sliding Door with Frame, OTD Kit, Hardware Kit, Track Support, and Electronic Handleset Sliding Door with Frame, OTD Kit, Hardware Kit, Track Support, and Electronic Handleset Sliding Door with Frame, OTD Kit, Hardware Kit, Track Support, and Electronic Handleset Sliding Door with Frame, OTD Kit, Hardware Kit, Track Support, and Electronic Handleset Sliding Door with Frame, OTD Kit, Hardware Kit, Track Support, and Electronic Handleset Sli	LB-HD-42H LB-HD-54H LB-HD-54E  LB-SD-42 LB-SD-42E LB-SD-54 LB-SD-54 LB-FGC LB-FGC-U LB-FWB LB-AB LB-JP
HINGED DOORS 42" Hinged Door with Lever Handleset 42" Hinged Door with Electronic Handleset 54" Hinged Door with Lever Handleset 54" Hinged Door with Lever Handleset 54" Hinged Door with Electronic Handleset SLIDING DOORS 42" Sliding Door 42" Sliding Door, Electronic handleset 54" Sliding Door, Electronic handleset 54" Sliding Door, Electronic handleset Electronic Handleset DOOR ACCESSORIE Lever Handleset Electronic Handleset Electronic Handleset FLOOR, WALL, & CE Ceiling Grid Clip Ultraline Ceiling Grid Clip Angle Bracket Dual Nut Angle Bracket Joiner Plate Interface Bracket	42" W; Lever handleset & door closer  42" W; Electronic pushbutton handleset, key override & closer  54" W; Electronic pushbutton handleset, key override & closer.  54" W; Electronic pushbutton handleset, key override & closer. Ask about telescoping options up to 13'  Sliding Door with Frame, OTD Kit, Hardware Kit, Track Support, and Handleset Sliding Door with Frame, OTD Kit, Hardware Kit, Track Support, and Electronic Handleset Sliding Door with Frame, OTD Kit, Hardware Kit, Track Support, and Handleset Sliding Door with Frame, OTD Kit, Hardware Kit, Track Support, and Electronic Handleset Sliding Door with Frame, OTD Kit, Hardware Kit, Track Support, and Electronic Handleset S Comes with a standard key cylinder & satin chrome finish Hinged door electronic pushbutton handleset, key override & closer  ILING ANCHORING ACCESSORIES 9/16"-15/16" flush tile ceiling grid clip  Ultraline flush tile ceiling grid clip  Ultraline flush tile ceiling grid clip Floor/wall angle bracket  Quad screw joiner plate Panel top drywall interface bracket	LB-HD-42H LB-HD-42E LB-HD-54H LB-HD-54E  LB-SD-42 LB-SD-42E LB-SD-54 LB-SD-54 LB-FGC LB-FGC LB-FGC-U LB-FWB LB-AB
HINGED DOORS 42" Hinged Door with Lever Handleset 42" Hinged Door with Electronic Handleset 54" Hinged Door with Lever Handleset 54" Hinged Door with Lever Handleset 54" Hinged Door with Electronic Handleset SLIDING DOORS 42" Sliding Door, Electronic handleset 54" Sliding Door, Electronic handleset 54" Sliding Door, Electronic handleset Electronic Handleset DOOR ACCESSORIE Lever Handleset Electronic Handleset FLOOR, WALL, & CE Ceiling Grid Clip Ultraline Ceiling Grid Clip Angle Bracket Dual Nut Angle Bracket Joiner Plate	42" W; Lever handleset & door closer 42" W; Electronic pushbutton handleset, key override & closer 54" W; Electronic pushbutton handleset, key override & closer 54" W; Electronic pushbutton handleset, key override & closer. Ask about telescoping options up to 13'  Sliding Door with Frame, OTD Kit, Hardware Kit, Track Support, and Handleset Sliding Door with Frame, OTD Kit, Hardware Kit, Track Support, and Electronic Handleset Sliding Door with Frame, OTD Kit, Hardware Kit, Track Support, and Handleset Sliding Door with Frame, OTD Kit, Hardware Kit, Track Support, and Handleset Sliding Door with Frame, OTD Kit, Hardware Kit, Track Support, and Electronic Handleset S Comes with a standard key cylinder & satin chrome finish Hinged door electronic pushbutton handleset, key override & closer  ILING ANCHORING ACCESSORIES 9/16"-15/16" flush tile ceiling grid clip Ultraline flush tile ceiling grid clip Floor/wall angle bracket Dual nut floor/wall angle bracket Quad screw joner plate Panel top drywall interface bracket Braces panels to the floor when ceiling attachments	LB-HD-42H LB-HD-54H LB-HD-54E  LB-SD-42 LB-SD-42E LB-SD-54 LB-SD-54 LB-FGC LB-FGC-U LB-FWB LB-AB LB-JP
HINGED DOORS 42" Hinged Door with Lever Handleset 42" Hinged Door with Electronic Handleset 54" Hinged Door with Lever Handleset 54" Hinged Door with Lever Handleset 54" Hinged Door with Electronic Handleset SLIDING DOORS 42" Sliding Door 42" Sliding Door, Electronic handleset 54" Sliding Door, Electronic handleset 54" Sliding Door, Electronic handleset Electronic Handleset DOOR ACCESSORIE Lever Handleset Electronic Handleset FLOOR, WALL, & CE Ceiling Grid Clip Ultraline Ceiling Grid Clip Angle Bracket Dual Nut Angle Bracket Joiner Plate Interface Bracket Floor Panel Brace	42" W; Lever handleset & door closer 42" W; Electronic pushbutton handleset, key override & closer 54" W; Electronic pushbutton handleset, key override & closer 54" W; Electronic pushbutton handleset, key override & closer. Ask about telescoping options up to 13' Sliding Door with Frame, OTD Kit, Hardware Kit, Track Support, and Handleset Sliding Door with Frame, OTD Kit, Hardware Kit, Track Support, and Electronic Handleset Sliding Door with Frame, OTD Kit, Hardware Kit, Track Support, and Handleset Sliding Door with Frame, OTD Kit, Hardware Kit, Track Support, and Electronic Handleset Sliding Door with Frame, OTD Kit, Hardware Kit, Track Support, and Electronic Handleset Sliding Door with Frame, OTD Kit, Hardware Kit, Track Support, and Electronic Handleset Sliding Door with Frame, OTD Kit, Hardware Kit, Track Support, and Electronic Handleset Sliding Door with Frame, OTD Kit, Hardware Kit, Track Support, and Electronic Handleset Sliding Door with Frame, OTD Kit, Hardware Kit, Track Support, and Electronic Handleset Sliding Door with Frame, OTD Kit, Hardware Kit, Track Support, and Electronic Handleset Sliding Door with Frame, OTD Kit, Hardware Kit, Track Support, and Electronic Handleset Sliding Door with Frame, OTD Kit, Hardware Kit, Track Support, and Electronic Handleset Sliding Door with Frame, OTD Kit, Hardware Kit, Track Support, and Electronic Handleset Sliding Door with Frame, OTD Kit, Hardware Kit, Track Support, and Electronic Handleset Sliding Door with Frame, OTD Kit, Hardware Kit, Track Support, and Electronic Handleset Sliding Door with Frame, OTD Kit, Hardware Kit, Track Support, and Electronic Handleset Sliding Door with Frame, OTD Kit, Hardware Kit, Track Support, and Electronic Handleset Sliding Door with Frame, OTD Kit, Hardware Kit, Track Support, and Electronic Handleset Sliding Door with Frame, OTD Kit, Hardware Kit, Track Support, and Electronic Handleset Sliding Door with Frame, OTD Kit, Hardware Kit, Track Support, and Electronic Handleset Sliding Door with Frame, OTD Kit, Hardware K	LB-HD-42H LB-HD-42E LB-HD-54H LB-HD-54E  LB-SD-42 LB-SD-42E LB-SD-54 LB-SD-54 LB-FGC LB-FGC LB-FGC-U LB-FWB LB-AB LB-JP LB-FTB LB-FPB
HINGED DOORS 42" Hinged Door with Lever Handleset 42" Hinged Door with Electronic Handleset 54" Hinged Door with Lever Handleset 54" Hinged Door with Lever Handleset 54" Hinged Door with Electronic Handleset SLIDING DOORS 42" Sliding Door, Electronic handleset 54" Sliding Door, Electronic handleset 54" Sliding Door, Electronic handleset DOOR ACCESSORIE Lever Handleset Electronic Handleset Electronic Handleset Electronic Handleset Electronic Handleset DOOR ACCESSORIE Lever Handleset Electronic Handleset Elect	42" W; Lever handleset & door closer  42" W; Electronic pushbutton handleset, key override & closer  54" W; Lever handleset & door closer  54" W; Electronic pushbutton handleset, key override & closer. Ask about telescoping options up to 13'  Sliding Door with Frame, OTD Kit, Hardware Kit, Track Support, and Handleset  Sliding Door with Frame, OTD Kit, Hardware Kit, Track Support, and Electronic Handleset  Sliding Door with Frame, OTD Kit, Hardware Kit, Track Support, and Handleset  Sliding Door with Frame, OTD Kit, Hardware Kit, Track Support, and Electronic Handleset  Sliding Door with Frame, OTD Kit, Hardware Kit, Track Support, and Electronic Handleset  Sliding Door with Frame, OTD Kit, Hardware Kit, Track Support, and Electronic Handleset  Sliding Door with Frame, OTD Kit, Hardware Kit, Track Support, and Electronic Handleset  Sliding Door with Frame, OTD Kit, Hardware Kit, Track Support, and Electronic Handleset  Sliding Door with Frame, OTD Kit, Hardware Kit, Track Support, and Electronic Handleset  Sliding Door with Frame, OTD Kit, Hardware Kit, Track Support, and Electronic Handleset  Sliding Door with Frame, OTD Kit, Hardware Kit, Track Support, and Electronic Handleset  Sliding Door with Frame, OTD Kit, Hardware Kit, Track Support, and Electronic Handleset  Sliding Door with Frame, OTD Kit, Hardware Kit, Track Support, and Electronic Handleset  Sliding Door with Frame, OTD Kit, Hardware Kit, Track Support, and Electronic Handleset  Sliding Door with Frame, OTD Kit, Hardware Kit, Track Support, and Electronic Handleset  Sliding Door with Frame, OTD Kit, Hardware Kit, Track Support, and Electronic Handleset  Sliding Door With Frame, OTD Kit, Hardware Kit, Track Support, and Electronic Handleset  Sliding Door With Frame, OTD Kit, Hardware Kit, Track Support, and Electronic Handleset  Sliding Door With Frame, OTD Kit, Hardware Kit, Track Support, and Electronic Handleset  Sliding Door With Frame, OTD Kit, Hardware Kit, Track Support, and Electronic Handleset  Sliding Door With Frame, OTD Kit, Hardware Ki	LB-HD-42H  LB-HD-42E  LB-HD-54H  LB-HD-54E  LB-SD-42  LB-SD-42E  LB-SD-54  LB-SD-54  LB-FGC  LB-FGC-U  LB-FWB  LB-FB  LB-FPB  LB-FPB
HINGED DOORS 42" Hinged Door with Lever Handleset 42" Hinged Door with Electronic Handleset 54" Hinged Door with Lever Handleset 54" Hinged Door with Lever Handleset 54" Hinged Door with Electronic Handleset SLIDING DOORS 42" Sliding Door 42" Sliding Door, Electronic handleset 54" Sliding Door, Electronic handleset 54" Sliding Door, Electronic handleset Electronic Handleset DOOR ACCESSORIE Lever Handleset Electronic Handleset FLOOR, WALL, & CE Ceiling Grid Clip Ultraline Ceiling Grid Clip Angle Bracket Dual Nut Angle Bracket Joiner Plate Interface Bracket Floor Panel Brace	42" W; Lever handleset & door closer 42" W; Electronic pushbutton handleset, key override & closer 54" W; Electronic pushbutton handleset, key override & closer 54" W; Electronic pushbutton handleset, key override & closer. Ask about telescoping options up to 13'  Sliding Door with Frame, OTD Kit, Hardware Kit, Track Support, and Handleset Sliding Door with Frame, OTD Kit, Hardware Kit, Track Support, and Electronic Handleset Sliding Door with Frame, OTD Kit, Hardware Kit, Track Support, and Handleset Sliding Door with Frame, OTD Kit, Hardware Kit, Track Support, and Handleset Sliding Door with Frame, OTD Kit, Hardware Kit, Track Support, and Electronic Handleset S Comes with a standard key cylinder & satin chrome finish Hinged door electronic pushbutton handleset, key override & closer  ILING ANCHORING ACCESSORIES 9/16"-15/16" flush tile ceiling grid clip Ultraline flush tile ceiling grid clip Floor/wall angle bracket Dual nut floor/wall angle bracket Quad screw joiner plate Panel top drywall interface bracket Braces panels to the floor when ceiling attachments are not possible 24" long panel top diagonal brace 36" long panel top diagonal brace	LB-HD-42H LB-HD-42E LB-HD-54H LB-HD-54E  LB-SD-42 LB-SD-42E LB-SD-54 LB-SD-54 LB-FGC LB-FGC LB-FGC-U LB-FWB LB-AB LB-JP LB-FTB LB-FPB
HINGED DOORS 42" Hinged Door with Lever Handleset 42" Hinged Door with Electronic Handleset 54" Hinged Door with Lever Handleset 54" Hinged Door with Lever Handleset 54" Siding Door 42" Sliding Door, Electronic handleset 54" Sliding Door, Electronic handleset 54" Sliding Door, Electronic handleset 54" Sliding Door, Electronic handleset Electronic Handleset DOOR ACCESSORIE Lever Handleset Electronic Handleset Electronic Handleset FLOOR, WALL, & CE Ceiling Grid Clip Ultraline Ceiling Grid Clip Angle Bracket Dual Nut Angle Bracket Joiner Plate Interface Bracket Floor Panel Brace 24" Diagonal Brace	42" W; Lever handleset & door closer  42" W; Electronic pushbutton handleset, key override & closer  54" W; Lever handleset & door closer  54" W; Electronic pushbutton handleset, key override & closer. Ask about telescoping options up to 13'  Sliding Door with Frame, OTD Kit, Hardware Kit, Track Support, and Handleset  Sliding Door with Frame, OTD Kit, Hardware Kit, Track Support, and Electronic Handleset  Sliding Door with Frame, OTD Kit, Hardware Kit, Track Support, and Handleset  Sliding Door with Frame, OTD Kit, Hardware Kit, Track Support, and Electronic Handleset  Sliding Door with Frame, OTD Kit, Hardware Kit, Track Support, and Electronic Handleset  Sliding Door with Frame, OTD Kit, Hardware Kit, Track Support, and Electronic Handleset  Sliding Door with Frame, OTD Kit, Hardware Kit, Track Support, and Electronic Handleset  Sliding Door with Frame, OTD Kit, Hardware Kit, Track Support, and Electronic Handleset  Sliding Door with Frame, OTD Kit, Hardware Kit, Track Support, and Electronic Handleset  Sliding Door with Frame, OTD Kit, Hardware Kit, Track Support, and Electronic Handleset  Sliding Door with Frame, OTD Kit, Hardware Kit, Track Support, and Electronic Handleset  Sliding Door with Frame, OTD Kit, Hardware Kit, Track Support, and Electronic Handleset  Sliding Door with Frame, OTD Kit, Hardware Kit, Track Support, and Electronic Handleset  Sliding Door with Frame, OTD Kit, Hardware Kit, Track Support, and Electronic Handleset  Sliding Door with Frame, OTD Kit, Hardware Kit, Track Support, and Electronic Handleset  Sliding Door with Frame, OTD Kit, Hardware Kit, Track Support, and Electronic Handleset  Sliding Door With Frame, OTD Kit, Hardware Kit, Track Support, and Electronic Handleset  Sliding Door With Frame, OTD Kit, Hardware Kit, Track Support, and Electronic Handleset  Sliding Door With Frame, OTD Kit, Hardware Kit, Track Support, and Electronic Handleset  Sliding Door With Frame, OTD Kit, Hardware Kit, Track Support, and Electronic Handleset  Sliding Door With Frame, OTD Kit, Hardware Ki	LB-HD-42H LB-HD-42E LB-HD-54H LB-HD-54E  LB-SD-42 LB-SD-42E LB-SD-54 LB-SD-54E  LB-HS2 LB-HSE  LB-FGC LB-FGC-U LB-FWB LB-AB LB-JP LB-PTB LB-PTB LB-FPB LB-TB36

## **Ceiling SKU Listings**

NAME	DETAILS	SKU
CEILING PANELS		
24" Ceiling Panel	24" W; 6'-10" to 12'-7" max extension	CP-24
48" Ceiling Panel	48" W; 6'-10" to 12'-7" max extension	CP-48
CLEAR CEILING PAN	VELS	
24" Clear Ceiling Panel	24" W; Translucent panel; 6'-10" to 12'-7" max extension	CP-24T
48" Clear Ceiling Panel	48" W; Translucent panel; 6'-10" to 12'-7" max extension	CP-48T
SHORT CEILING PAI		
	24" W; 3'-10" to 6'-10" max extension.	CP-24S
	48" W; 3'-10" to 6'-10" max extension	CP-48S
SHORT, CLEAR CEIL	ING PANELS	
24" Short, Clear Ceiling Panel	24" W; Translucent panel; 3'-10" to 6'-10" max extension	CP-24ST
48" Short, Clear Ceiling Panel	48" W; Translucent panel; 3'-10" to 6'-10" max extension	CP-48ST
CEILING PANEL ACC		
Ceiling Filler Panel	6'-10" to 12'-7" ceiling filler panel sheet; 24" panel stock included	CP-FP
Ceiling Filler Panel, Short	3'-10" to 6'-10" ceiling filler panel sheet; 24" panel stock included	CP-FPS
Support Angle	Two 82" pieces of angle stock	CP-SA
LB Support Angle Bracket	Ceiling support angle bracket for LiteBarrier	CP-LB-SAB
LB Support Angle Bracket, Show Side Clamp	Ceiling support angle bracket for LiteBarrier, Show Side Clamp (ceiling on show side)	CP-LB-SSC
S3 Support Angle Bracket	Ceiling support angle bracket for RealWall	CP-S3-SAB
Ceiling Extension Gasket	Replaceable 2# Ester foam gasket for the ceiling extension edges	CS-EFG
Lighting Rope Kit	33' 115VAC rope with 981 lumens per ft.	CP-LED-ROPE
TRANSPORT CARTS		
Panel Cart	Carries or stores up to 14 48" LiteBarrier panels (56 lft.) or 8 42" RealWall panels (28 lft.) with 5" locking swivel casters	S1-MC
Panel Cart, HD	Carries or stores up to (14) 48" LiteBarrier panels (56 lft.) or (8) 42" RealWall panels (28 lft.) with 5" Heavy Duty Total Lock swivel casters	S1-MCHD
Dust Cover	Protects panels & doors while they're in storage	S1-MC-DC
	· · · · · · · · · · · · · · · · · · ·	

## $Fireblock Wall {}^{\mathtt{m}}\,\mathsf{SKU}\,\mathsf{Listings}$

NAME	DETAILS	SKU
PANELS		
6×92" Panel	6" W × 92" H	FB-WM-6x92
6×104" Panel 12×92" Panel	6" W × 104" H 12" W × 92" H	FB-WM-6x104 FB-WM-12x92
12×104" Panel	12" W × 104" H	FB-WM-12x104
24×92" Panel	24" W × 92" H	FB-WM-24x92
24×104" Panel	24" W × 104" H	FB-WM-24x104
HEIGHT EXTENSION	PANELS	
6×6" Extension	6" W × 6" H Extension	FB-WM-6x6
6×12" Extension	6" W × 12" H Extension 12" W × 6" H Extenstion	FB-WM-6x12
12×6" Extension 12×12" Extension	12" W × 12" H Exension	FB-WM-12X6 FB-WM-12x12
24×6" Extension	24" W × 6" H Extension	FB-WM-24x6
24×12" Extension	24" W × 12" H Extension	FB-WM-24x12
48×6" Extension	48" W × 6" H Extension	FB-WM-48x6
48×12" Extension	48" W × 12" H Extension	FB-WM-48x12
AIR MANAGEMENT	PANELS	
24×92" Negative Air Panel	Air Disharge Module; 24" W × 92" H; No Damper	FB-AIR-24x92
24×104" Negative		
Air Panel	Air Disharge Module; 24" W × 104" H; No Damper	FB-AIR-24x104
24×92" Air	Air Manometer Module; 24" W × 92" H; Universal Bracket	FM-AM-24x92
Manometer Panel		
24×104" Air Manometer Panel	Air Manometer Module; 24" W $\times$ 104" H; Universal Bracket	FM-AM-24x104
FIREBLOCKCAP™		
6×24" FireblockCap™	6" × 24" FireblockCap™	FB-WC-6
12×24" FireblockCap™	12" × 24" FireblockCap™	FB-WC-12
24×24" FireblockCap™	24" × 24" FireblockCap™	FB-WC-24
48×24" FireblockCap™	48" × 24" FireblockCap™; 48" Door Module only	FB-WC-48
FireblockCap™ Corner Set	FireblockCap™ Corner Set; Left and Right End Cap	FB-WC-EC
FireblockCap™		
Wall Track	FireblockCap™ Wall Track; 90" set of two, snip cut	FB-WC-WT
FireblockCap™	FireblockCap™ Joiner Plate; set of eight	FB-WC-JP
Joiner Plate	The blocked p Some Thate, set of eight	1 B W C 31
HINGED DOORS	40011: 15 04/ 1144 1 40014/ 00011	
Door with handleset	42" Hinged Door/Wall Module; 48" W × 92" H, 39" Clear, with handleset and closer	FB-HD-48H-92
	42" Hinged Door/Wall Module; 48" W × 104" H,	
Door with handleset	39" Clear, with handleset and closer	FB-HD-48H-104
Door only	42" Hinged Door/Wall Module; 48" W × 92" H, 39" Clear	FB-HD-48-92
Door only	42" Hinged Door/Wall Module; 48" W × 104" H, 39" Clear	FB-HD-48-104
Door with Crash Bar	42" Hinged Door/Wall Module; 48" W × 92" H, 39" Clear, with crash bar and closer	FB-HD- 48CB-92
D ::1.6 1.0	42" Hinged Door/Wall Module; 48" W × 104" H,	FB-HD-
Door with Crash Bar	39" Clear, with crash bar and closer	48CB-104
Door with Electronic	42" Hinged Door/Wall Module; 48" W × 92" H,	FB-HD-48E-92
	39" Clear, with electronic pushbutton lockset and closer 42" Hinged Door/Wall Module; 48" W × 104" H,	
Door with Electronic	39" Clear, with electronic pushbutton lockset and closer	FB-HD-48E-104
Door with Mechanical	42" Hinged Door/Wall Module; 48" W × 92" H, 39"	ED HD 40M 03
Door with Mechanical	Clear, with mechanical pushbutton lockset and closer	FB-HD-48M-92
Door with Mechanical	42" Hinged Door/Wall Module; 48" W × 104" H,	FB-HD-
DOOR ACCESSORIE	39" Clear, with mechanical pushbutton lockset and closer	48IVI-104
Yale Lever Handle		
Set, Standard	Yale Lever Handle Set; Standard cynlinder, satin finish	FB-SHS
Yale Lever Handle	Yale Lever Handle Set; Small format best	
Set, Small	for interchangable core cylinder configuration (removable core not included)	FB-SHS-SFIC
Yale Door Closer	Yale Hinged Door Closer	S1-HDC
Kaba Mechanical	Kaba mechanical pushbutton entry lockset;	
Lockset	Hinged door; Key override, keyed to 32322	S3-H-MKEY
Schlage Electronic	Schlage electronic pushbutton entry lockset;	S1-H-EKEY
	Hinged door; Key override, keyed to 32322	
CORNERS 90×6" Outside	Outside Corner: 90° × 6" H	FB-OC90-6
90×12" Outside	Outside Corner: 90° × 12" H	FB-OC90-12
90×92" Outside	Outside Corner: 90° × 92" H	FB-OC90-92
90×104" Outside	Outside Corner: 90° × 104" H	FB-OC90-104
90×6" Inside	Inside Corner: 90° × 6" H	FB-IC90-6
90×12" Inside 90×92" Inside	Inside Corner: 90° × 12" H	FB-IC90-12
90×92" Inside	Inside Corner: 90° × 92" H Inside Corner: 90° × 104" H	FB-IC90-92 FB-IC90-104
135×6" Outside	Outside Corner: 135° × 6" H	FB-OC135-6
135×12" Outside	Outside Corner: 135° × 12" H	FB-OC135-12
135×92" Outside	Outside Corner: 135° × 92" H	FB-OC135-92
135×104" Outside	Outside Corner: 135° × 104" H	FB-OC135-104
135×6" Inside	Inside Corner: 135° × 6" H	FB-IC135-6
135×12" Inside 135×92" Inside	Inside Corner: 135° × 12" H Inside Corner: 135° × 92" H	FB-IC135-12 FB-IC135-92
135×104" Inside	Inside Corner: 135° × 104" H	FB-IC135-104

## FireblockWall™ SKU Listings Continued

NAME	DETAILS	SKU
PERIMITER TRACK AND INSULATION		
Floor Track	Floor Track; Telescoping assembly; up to 240" long, pair	FB-FT
Wall/Soffit Tracks	Wall/Soffit Track; Telescoping assembly; up to 240" long, pair	FB-SWT
Soffit Track	Soffit Track; Telescoping assembly, up to 90" long	FB-ST
90-Corner Track	Corner base and soffit track set; 90°	FB-C90-BST
135-Corner Track	Corner base and soffit track set; 135°	FB-C135-BST
Insulation	Reusable Fireblock Pillow; box of six	FB-PILLOW
ACCESSORIES		
Fire Damper	12" Mechanical Fire Damper with Fusible Link	FB-FD
Fire/Smoke Damper	12" Powered Fire and Smoke Damper	FB-FSD
Vacuum Handles	Pair of dual-cap vacuum handles; 200lb capacity	FB-VH
Ceiling Grid Clip- Slip	Ceiling grid clip; clamp/brace	FB-FGC2
Ceiling Grid Clip- Standard	Ceiling grid clip; Standard "T" grid	FB-FGC3
Brace Clip	Soffit lateral brace clip	FB-SLBC
Tool Bag		FB-TB
CARTS AND SHIPMENT		
Standard Cart	Heavy duty; large 6 casters for moving panels on job site	FB-MC
Door Cart	Heavy duty; large 6 casters for moving doors on job site	FB-MC-HD
8' Skid	Heavy duty skid to protect panels and doors during shipping; 92" panels	FB-SKID-92
9' Skid	Heavy duty skid to protect panels and doors during shipping; 104" panels	FB-SKID-104

## $StackBarrier^{\scriptscriptstyle\mathsf{TM}}\,SKU\,Listings$

NAME	DETAILS	SKU
PANELS		
8' Panel	48" W; 8' H Class A panel	SB-WM-4896A
4' Panel	48" W; 4' H Class A panel	SB-WM-4848A
PANEL ACCESSORI		
Floor Track	4ft, White Polycarbonate with Rubber Grip	SB-FT
Wall / Ceiling Track	8ft, Living Hinge, White Polycarbonate	SB-WCT
Flex Corner	8ft, 90° to 270°, Living Hinge, White Polycarbonate	SB-FC
Fixed 90° Corner	8ft, White Polycarbonate	SB-C90
H Panel Connector	8ft, White Polycarbonate	SB-H
HINGED DOORS		
Hinged Door without Lever Handleset	Hinged door, 48"x8' tall, 40" x 84" clear opening, w/o handleset, closer, class a	SB-HD-4084A
DOOR ACCESSORIE		
Lever Handle	Door hardware kit - lever handle with wrap around, gr 3	SB-HD-LK
Electronic Keypad	Door hardware kit -electronic keypad with wrap around, gr 3	SB-HD-EK
Mechanical Keypad	Door hardware kit -mechanical keypad with wrap around, gr 2	SB-HD-MK
FLOOR, WALL, & CI	EILING ANCHORING ACCESSORIES	
Ceiling Grid Clip	Flush Tile Ceiling Grid Clip 9/16-15/16" Grid	SB-FGC
Ultraline Ceiling Grid Clip	Flush Tile Ceiling Grid Clip, Ultraline Grid	SB-FGC-U
Door Closer	CRP 420-P for LITE	LB-HDC
Floor Panel Brace	Braces panels to the floor when ceiling attachments are not possible	SB-FPB
Wall Track Gasket	Closed Cell, Black, PSA, 50ft.	SB-WTG
Ceiling Track Gasket	Closed Cell,White, PSA, 75ft.	SB-CG
Corner Bracket	Corner Bracket, Tunnel	SB-TCB
Wall Joiner Bracket	Wall Joiner Bracket	SB-JB
Hardware Kit	Screws and Driver Bits	SB-HK
ACCESSORIES		
Vacuum Handles	Pair of dual-cap vacuum handles; 200lb capacity	FB-VH
Shipping Skid		SB-SKID

